

## **PROTECT** YOUR CAPITAL INVESTMENT




### WITH BEA'S IS40/IS40XL INDUSTRIAL SENSORS



#### PROVEN TECHNOLOGIES

Active infrared and microwave technologies work together to provide accurate presence and motion detection in front of the door.



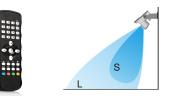
#### SUPERIOR COVERAGE

The IS40 provides 40 points of detection which can be configured in multiple pattern sizes and multiple heights.



#### DURABILITY FOR TOUGH ENVIRONMENTS

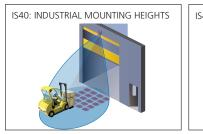
The accurate directional motion detection helps to improve traffic flow and reduce door cycles while the infrared pattern provides protection for the door and surrounding area. This includes a weatherproof (NEMA 4) housing for use indoors and outdoors.

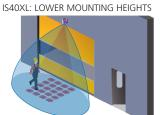


## MINIMAL INSTALLATION & MAINTENANCE

The IS40 replaces labor intensive inductive loops with an easy-to-mount overhead installation. All adjustments are made using BEA's standard remote control from the ground.

#### APPLICATIONS





TECHNICAL SPEC	IFICATIONS	
Technology	Microwave Doppler Radar	Active Infrared
Detection Mode	Motion	Presence
LED Signal	Green (Activation Relay)	Red (Presence Relay)
Transmitter Frequency / Wavelength	24.150 GHz	875 nm
Transmitter Power Density	< 5 mW / cm <sup>2</sup>	< 250 mW / m <sup>2</sup>
<b>Max. Detection Field</b> IS40 IS40XL	13' × 16 ½' 13' × 6 ½' *	10' × 10' ** 7 ½ ' × 7 ½' ***
Output Hold Time	0.5 s – 9 s	0.5 s
Min. Detection Speed	2 in/s	0 in/s to activate detection
Tilt Angle	-8 – 22° (relative to sensor face)	15 – 45°
Mains Frequency	50 – 60 Hz	
Power Consumption	< 3.5 W	
Output Max. Contact Voltage Max. Contact Current Max. Switching Power	2 relays (free of potential change-over contact) 42 VAC / VDC 1 A (resistive) 30 W (DC) / 48 VA (AC)	
Installation Height		
IS40 IS40XL	8 – 16' 6 ½ – 11 ½	
Temperature Range	-22 – 140 °F	
Dimensions	3 ¾" (W) × 4" (H) × 5" (L)	
Materials	ABS and polycarbonate	
Cable Length	32'	
Degree of Protection	NEMA 4 / IP65	
Norm Conformance	R&TTE: 1999 / 5 / EC; EMC 2004 / 108 / EEC	

\*Determines field size

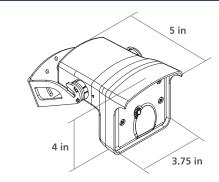
\*\*Measured at 30° / Field size 9 / Mounting Height: 16', XL: 11  $^{1\!/}_{2'}$ 

\*\*\*Zone detected with the SPOTFINDER, ie slightly larger than the effective detection field

40 IR SPOTS ACCURATELY TRIGGER SIGNALS



#### DIMENSIONAL DRAWINGS



#### RELATED PRODUCTS







10|540 **MOTION & PRESENCE** SENSOR

#### 10IS40XL EXTRA-LOW MOTION & PRESENCE SENSOR

**10INDBRACKET** INDUSTRIAL MOUNTING BRACKET







UNIVERSAL MOUNTING ARM BRACKET

# 10WBAMOUNT

UNIVERSAL MOUNTING BRACKET PLATE



INFRARED SPOTFINDER





www.BEAinc.com © 2017 BEA, Inc. All rights reserved.

#### **IS40 / IS40XL**

MOTION & PRESENCE SENSOR SERIES FOR INDUSTRIAL DOORS

79.0064.05

20230407

BEA, Inc. **RIDC Park West** 100 Enterprise Drive Pittsburgh, PA 15275-1213

Customer Service: 800.523.2462 Technical Support: 800.407.4545





