

EN

ULTIMO[™]

AUTOMATIC SLIDING DOOR SENSOR WITH EXTENDED / ENHANCED SAFETY

DESCRIPTION

BEA's **ULTIMO™** is a dual technology sensor with flexible safety features for automatic sliding doors. The microwave motion field activates as people or objects approach the door. Meanwhile, three adjustable infrared curtains, each with up to 32 spots of detection, ensure the safety of pedestrians passing through the door opening.

ULTIMO offers advanced presence detection using ULTI-SHIELD technology, which provides uniform sensitivity across the safety curtains. ULTI-SHIELD technology allows for extended or enhanced infrared curtain positioning, ensures no loss of detection and immunities to environmental disturbances.

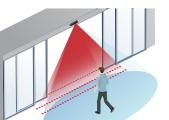
Installers can easily adjust ULTIMO's microwave and infrared fields via a menu-driven LCD screen, reducing manual adjustments for efficient installation and service maintenance. Five infrared curtain width settings provide the flexibility needed to cover narrow to wide door packages. Additionally, ULTI-SYNC technology automatically synchronizes the infrared curtains between sensors ensuring seamless retrofit installations.

The combination of flexible and precise detection fields complements the door's performance - making ULTIMO ideal for high-traffic environments in hospitals, hotels, airports or retail facilities.

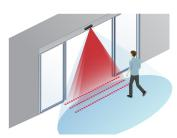
APPLICATIONS



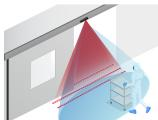
Single Slide showing Enhanced Safety curtain position



Dual Slide - Wide Door Package showing Extended Safety curtain position



Dual Slide - Standard Door Package showing Enhanced Safety curtain position




Cleanroom showing Enhanced Safety curtain position



TECHNICAL SPECIFICATIONS

Mounting Height	6'6" – 11'6"
Detection Mode	Motion and Presence
Technology	Microwave Doppler Radar and Active Infrared (AIR) with Background Analysis
Radar Detection Speed (min)	2 in / s
AIR Response Time (typ.)	< 200 ms (max. 500 ms)
Radar Transmitter Freqeuncy Radiated Power Power Density Lobe Angles	24.150 GHz < 20 dBM EIRP < 5 mW / cm ² 0 – 45° (typical adjustment), default 25°
AIR Spots	
Size Number of Spots Number of Curtains Curtain Angles	2″ × 2″ (typ.) max. 32 per curtain 3 -3 – 11°, default 0°
Relay Output 1 Max. Contact Voltage Max. Contact Current Hold Time	Electro-mechanical-relay (potential and polarity free) 30 VDC 1 A 0.5 – 9 s
Optofet Output 2 Max. Contact Voltage Max. Contact Current Hold Time	Solid-state-relay (potential and polarity free) 42 VAC / VDC 400 mA 0.3 – 1 s
Test / Monitoring Input	
Sensitivity Response Time on Request	Low: < 1 V; High: > 10 V (max. 30 V) Typical: < 5 ms
Supply Voltage	12 – 24 VAC ±10% 12 – 30 VDC ±10%
Power Consumption	< 3.2 W
Temperature Range*	-13 – 131 °F 0 – 95% relative humidity, non-condensing
Cable Length / Gauge	10' / 26 AWG
Degree of Protection	IP54
Norm Conformity	R&TTE 1999 / 5 / EC; MD 2006 / 42 / EC; LVD 2006 / 95 / EC; ROHS 2 2011 / 65 / EU ISO 13849-1:2008 PL «c» CAT. 2 (under the condition that the door control system monitors the sensor at least once per door cycle); IEC 61496-1:2012 ESPE Type
*I CD screen is operational from "	14 – 131 °F. The sensor may still be programmed in colder

*LCD screen is operational from 14 – 131 °F. The sensor may still be programmed in colder temperatures, but with the remote control.



DISCLAIMER Information is supplied upon the condition that the persons receiving it will make their own determination as to its suitability for their purposes prior to use. In no event will BEA be responsible for damages of any nature whatsoever resulting from the use of or reliance upon information from this document or the products to which the information refers. BEA has the right without liability to change descriptions and specifications at any time.

WWW.BEASENSORS.COM

VVVVV ULTIMOTM AUTOMATIC SLIDING DOOR SENSOR WITH EXTENDED / ENHANCED SAFETY



BEA AMERICAS / RIDC Park West / 100 Enterprise Drive / Pittsburgh, PA T 1-800-523-2462 / F 1-888-523-2462 / E info-us@BEAsensors.com

A Halma company